


Large-Scale Data Engineering

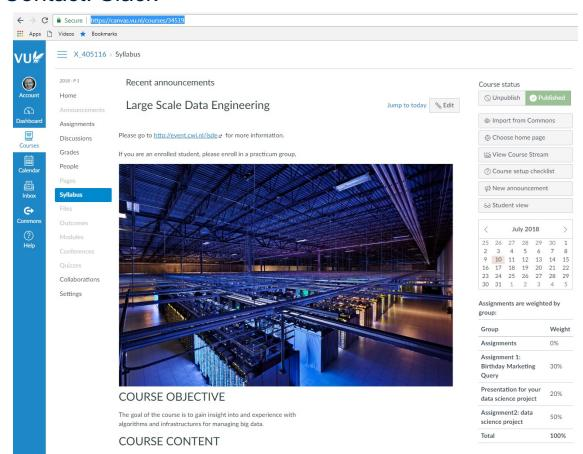
Intro to LSDE,
Intro to Big Data & Intro to Cloud Computing





Administration

- Canvas Page
 - Announcements, also via email (pardon html formatting)
 - Turning in practicum assignments, Check Grades
- Contact: Slack



event.cwi.nl/lsde



• The goal of the course is to gain **insight** into and **experience in** using hardware infrastructures and software technologies for **analyzing 'big data'**.

This course delves into the practical/technical side of data science understanding and using large-scale data engineering to analyze big data



 The goal of the course is to gain insight into and experience in using hardware infrastructures and software technologies for analyzing 'big data'.

Confronting you with the problems

method: struggle with assignment 1

- Confronts you with some data management tasks, where
 - naïve solutions break down
 - problem size/complexity requires using a cluster
- Solving such tasks requires
 - insight in the main factors that underlie algorithm performance
 - access pattern, hardware latency/bandwidth
 - these factors guided the design of current Big Data infratructures
 - helps understanding the challenges



• The goal of the course is to gain **insight** into and **experience in** using hardware infrastructures and software technologies for **analyzing 'big data'**.

Learn technical material about large-scale data engineering material: slides, scientific papers, videos

Understanding the concepts

hardware

- What components are hardware infrastructures made up of?
- What are the properties of these hardware components?
- What does it take to access such hardware? software
- What software layers are used to handle Big Data?
- What are the principles behind this software?
- Which kind of software would one use for which data problem?



 The goal of the course is to gain insight into and experience in using hardware infrastructures and software technologies for analyzing 'big data'.

Obtain practical experience by doing a big data analysis project method: do this in assignment 2

- (code, report, 2 presentations, visualization website)
- Analyze a large dataset for a particular question/challenge
- Use state-of-the-art tools in the cloud
 - (kind of) unlimited resources
 - Interactive notebooks, scheduled jobs
 - huge machines, many machines, GPUs, ...



Your Tasks

- Interact in class, and in the slack channel (always)
- Start working on Assignment 1:
 - Register your github account on Canvas (now). Open one if needed.
 - 1a: Implement a 'query' program that solves a marketing query over a social network (deadline next week Monday night)
 - 1b: Implement a 'reorg' program to reduce the data and potentially store it in a more efficient form (deadline, one week after 1a).
- Read the papers in the reading list as the topics are covered (from next week on)
- Form practicum groups of three students (1c, deadline one week after 1b)
- Practice Spark on the Assignment1 query (in three weeks)
- Pick a unique project for Assignment 2 (in three weeks), FCFS in leaderboard order
 - Write a project plan & peer review others (in four weeks)
 - Conduct the project on Amazon Web Services
 - Give a 10min final presentation (in six weeks)
 - Submit code, Project Report and Visualization (deadline end of October)



"Big Data"



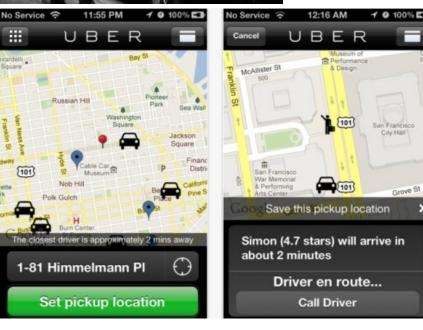


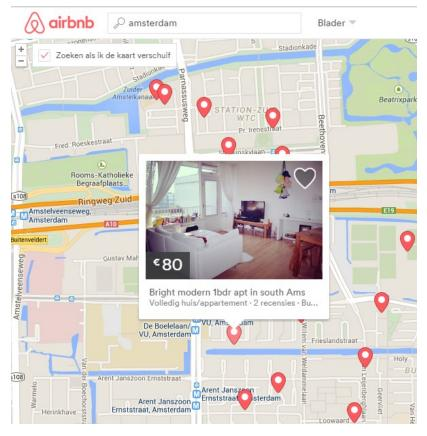
Disruptions by the Data Economy



UBER


EVERYONE'S PRIVATE DRIVER™







Data Disrupting Science

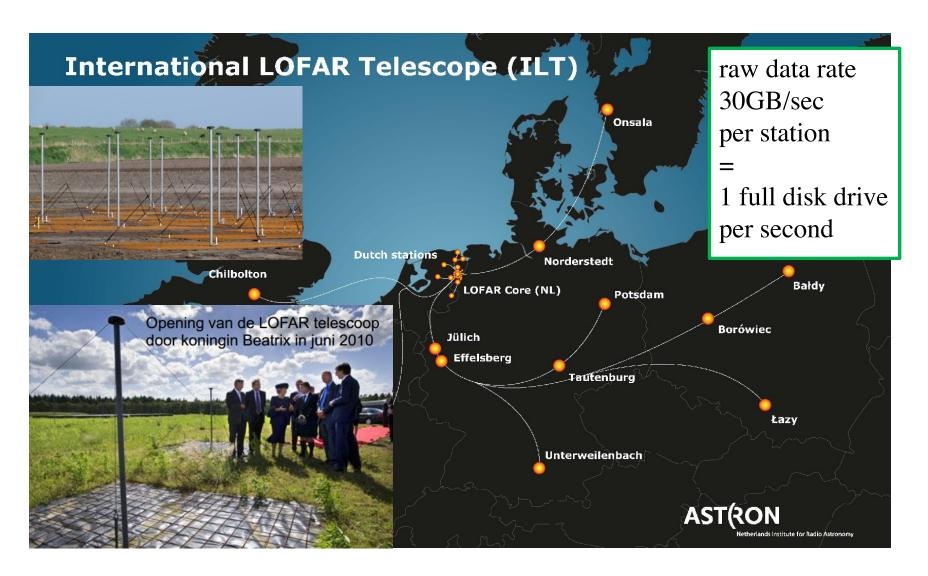


Scientific paradigms:

- 1. Observing
- 2. Modeling
- 3. Simulating
- 4. Collecting and Analyzing Data



Data Driven Science





Big Data

- Big Data is a relative term
 - If things are breaking, you have Big Data
 - Big Data is not always Petabytes in size
 - Big Data for Informatics is not the same as for Google
- Big Data is often hard to understand
 - A model explaining it might be as complicated as the data itself
 - This has implications for Science
- The game may be the same, but the rules are completely different
 - What used to work needs to be reinvented in a different context



Power laws



- This is **not** the 80/20 rule of skewed data ("80% of the sales are the 20% of the products")
 - In a power law distribution, 80% of the data sales could well be in the "long tail" (the model is as large as the data).
- Modelling the head is easy, but may not be representative of the full population
 - Dealing with the full population might imply Big Data (e.g., selling all books, not just block busters)
- Processing Big Data might reveal power-laws
 - Most items take a small amount of time to process, individually
 - But there may be very many relevant items ("products") to keep track of
 - A few items take a lot of time to process

event.cwi.nl/lsde



Big Data Challenges (1/3)

- Volume → data larger than a single machine (CPU,RAM,disk)
 - Infrastructures and techniques that scale by using more machines
 - Google led the way in mastering "cluster data processing"
- Velocity
- Variety



Supercomputing vs Cluster Computing

- Supercomputing
 - Focus on performance (biggest, fastest).. At any cost!
 - Oriented towards the [secret] government sector / scientific computing
 - Programming effort seems less relevant
 - Fortran + MPI: months do develop and debug programs
 - GPU, i.e. computing with graphics cards
 - FPGA, i.e. casting computation in hardware circuits
 - Assumes high-quality stable hardware
- Cluster Computing
 - use a network of many computers to create a 'supercomputer'
 - oriented towards business applications
 - use cheap servers (or even desktops), unreliable hardware
 - software must make the unreliable parts reliable
 - focus on economics (bang for the buck)
 - programming effort counts, a lot! No time to lose on debugging..



Cloud Computing vs Cluster Computing

- Cluster Computing
 - Solving large tasks with more than one machine
 - Parallel database systems (e.g. Teradata, Vertica)
 - noSQL systems
 - Hadoop / MapReduce
- Cloud Computing



Cloud Computing vs Cluster Computing

- Cluster Computing
- Cloud Computing
 - Machines operated by a third party in large data centers
 - sysadmin, electricity, backup, maintenance externalized
 - Rent access by the hour
 - Renting machines (Linux boxes): Infrastructure as a Service
 - Renting systems (Redshift SQL): Platform-as-a-service
 - Renting an software solution (Salesforce): Software-as-a-service
- {Cloud, Cluster} are independent concepts, but they are often combined!
 - We will do so in the practicum (Hadoop on Amazon Web Services)



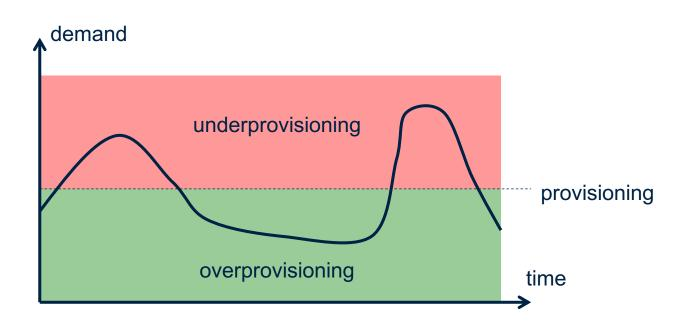
Economics of Cloud Computing

- A major argument for Cloud Computing is pricing:
 - We could own our machines
 - ... and pay for electricity, cooling, operators
 - ...and allocate enough capacity to deal with peak demand
 - Since machines rarely operate at more than 30% capacity, we are paying for wasted resources
- Pay-as-you-go rental model
 - Rent machine instances by the hour
 - Pay for storage by space/month
 - Pay for bandwidth by space/hour
- No other costs
- This makes computing a commodity
 - Just like other commodity services (sewage, electricity etc.)



Cloud Computing: Provisioning

- We can quickly scale resources as demand dictates
 - High demand: more instances
 - Low demand: fewer instances
- Elastic provisioning is crucial





Cloud Computing: some rough edges

- Some provider hosts our data
 - But we can only access it using proprietary (non-standard) APIs
 - Lock-in makes customers vulnerable to price increases and dependent upon the provider
 - Local laws (e.g. privacy) might prohibit externalizing data processing
- Providers may control our data in unexpected ways:
 - Amazon remotely remove books from Kindles
 - Twitter prevents exporting tweets more than 3200 posts back
 - Paying customers forced off Picasa towards Google Plus
 - Etc..
- Anti-terror laws mean that providers have to grant access to governments
 - This privilege can be overused



Privacy and security

- People will not use Cloud Computing if trust is eroded
 - Who can access it?
 - Governments? Other people?
 - Snowden is the Chernobyl of Big Data
 - Privacy guarantees needs to be clearly stated and kept-to
- Privacy breaches
 - Numerous examples of Web mail accounts hacked
 - Many many cases of (UK) governmental data loss
 - TJX Companies Inc. (2007): 45 million credit and debit card numbers stolen
 - Every day there seems to be another instance of private data being leaked to the public



Big Data Challenges (2/3)

- Volume
- Velocity → endless stream of new events
 - No time for heavy indexing (new data keeps arriving always)
 - led to development of data stream technologies
- Variety



Big Streaming Data

- Storing it is not really a problem: disk space is cheap
- Efficiently accessing it and deriving results can be hard
- Visualising it can be next to impossible
- Repeated observations
 - What makes Big Data big are repeated observations
 - Mobile phones report their locations every 15 seconds
 - People post on Twitter > 100 million posts a day
 - The Web changes every day
 - Potentially we need unbounded resources
 - Repeated observations motivates streaming algorithms



Big Data Challenges (3/3)

- Volume
- Velocity
- Variety → Dirty, incomplete, inconclusive data (e.g. text in tweets)
 - Semantic complications:
 - Al techniques needed, not just database queries
 - Data mining, Data cleaning, text analysis (Al techniques)
 - Technical complications:
 - Skewed Value Distributions and "Power Laws"
 - Complex Graph Structures → Expensive Random Access
 - Complicates cluster data processing (difficult to partition equally)
 - Localizing data by attaching pieces where you need them makes Big Data even bigger



Big Data Challenges (3/3)

- Volume
- Velocity
- Variety → Dirty, incomplete, inconclusive data (e.g. text in tweets)
 - Semantic complications:
 - Al techniques needed, not just database queries
 - Data mining, Data cleaning, text analysis (Al techniques)
 - Technical complications:
 - Skewed Value Distributions and "Power Laws"
 - Complex Graph Structures → Expensive Random Access
 - Complicates cluster data processing (difficult to partition equally)
 - Localizing data by attaching pieces where you need them makes Big Data even bigger



Summary

- Introduced the notion of Big Data, the three V's
 - Volume, Velocity, Variety
- Explained differences between Super/Cluster/Cloud computing

Cloud computing:

- Computing as a commodity is likely to increase over time
- Cloud Computing adaptation and adoption are driven by economics
- The risks and obstacles behind it are complex
- Three levels:
 - Infrastructure as a service (run machines)
 - Platform as a service (use a database system on the cloud)
 - Software as a service (use software managed by other on the cloud)